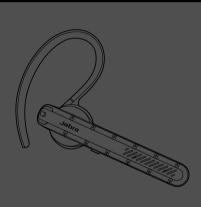
Jabra[®]

JABRA STEEL



User Man<u>ual</u>

jabra.com/steel

A BRAND BY

© 2015 GN Netcom Inc. All rights reserved. Jabra® is a registered trademark of GN Netcom A/S. All other trademarks included herein are the property of their respective owners. The Bluetooth® word mark and logos are owned by the Bluetooth SIG, Inc. and any use of such marks by GN Netcom A/S is under license. (Design and specifications subject to change without notice).

MADE IN CHINA MODELO: OTE26 FCC ID: BCE-0TE26 IC: 2386C-0TF26



Bluetooth

| 1. | WELCOME4 |
|-------------------|---|
| 2. | HEADSET OVERVIEW5 |
| 3. | HOW TO WEAR6 |
| | 3.1 CHANGE EARGELS |
| | 3.2 ATTACHING THE EARHOOK |
| | 3.3 USING THE WINDSOCK |
| 4. | HOW TO CHARGE THE BATTERY9 |
| 5. HOW TO CONNECT | |
| | 5.1 CONNECT TO MOBILE DEVICE |
| | 5.2 CONNECT TO MOBILE DEVICE (NFC) |
| 6. | HOW TO USE12 |
| | 6.1 CALLS |
| | 6.2 HEADSET VOICE CONTROLS |
| | 6.3 HEADSET VOICE GUIDANCE |
| | 6.4 PHONE VOICE COMMANDS (SIRI, GOOGLE NOW, CORTANA) |
| | 6.5 MULTIPLE CALL HANDLING |
| 7. | SOFTWARE17 |
| | 7.1 JABRA ASSIST |
| 8. | SUPPORT18 |
| | 8.1 FAQ |
| | 8.2 HOW TO CARE FOR YOUR HEADSET |
| 9. | TECHNICAL SPECIFICATIONS19 |

JABRA STEEL 3

WELCOME

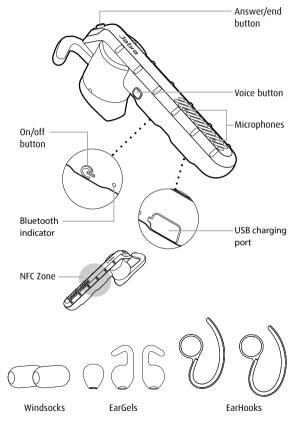
Thank you for using the Jabra Steel. We hope you will enjoy it!

JABRA STEEL FEATURES

- Use the headset in wet or dusty environments
- Headset voice guidance
- Headset voice controls/commands*
- Voice button for Siri/Google Now/Cortana*
- Connect with NFC*
- HD voice compatible
- Up to 6 hours talk time
- Power Nap for extended standby time
- Dual microphones for noise cancellation
- Wireless freedom Up to 30m/98ft*

^{*}Phone/network dependent

2. HEADSET OVERVIEW



5

3. HOW TO WEAR

The headset can be worn with or without the EarHook, on the left or right ear. Additional EarHooks and EarGels are available in the pack.





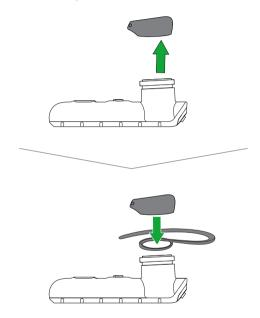
3.1 CHANGE FARGELS

Choose between different ergo-designed EarGels for optimal fit and comfort.



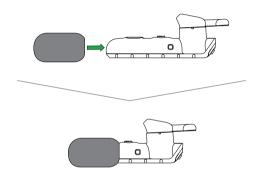
3.2 ATTACHING THE EARHOOK

The EarHook can be attached to the headset if the EarHook fit is preferred.



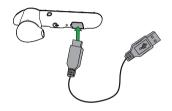
3.3 USING THE WINDSOCK

To significantly reduce wind noise, gently slide the windsock over the end of the headset, ensuring the microphones are fully covered.



4. HOW TO CHARGE THE BATTERY

- 1. Pull back the charging cover on the headset to expose the USB charging port.
- Connect the headset to a USB power supply using the supplied USB cable.



NOTE: For safety reasons, it is recommended not to use the headset while it is charging.

It takes approx. 2 hours to fully charge the headset.

5. HOW TO CONNECT

5.1 CONNECT TO MOBILE DEVICE

- 1 Turn the headset on
- Press and hold (3 secs) the **Answer/end** button until the Bluetooth indicator flashes blue.
- 3. Wear the headset and follow the voice-guided instructions.



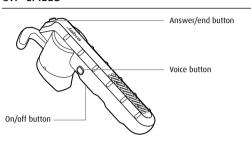
5.2 CONNECT TO MOBILE DEVICE (NFC)

- 1. Turn the headset on.
- 2. Slide the NFC zone of the headset against the NFC zone of the mobile device until a connection is confirmed.



6. HOW TO USE

6.1 CALLS



| | FUNCTION | ACTION |
|-----------------|------------------------|---|
| On/Off Press (3 | | Press (3 secs) the On/off button |
| | Answer/end call | Tap the Answer/end button, or say 'Answer' |
| | Reject call | Double-tap the Answer/end button, or say 'Ignore' |
| | Redial last number | Double-tap the Answer/end button, when not on a call |
| | Headset battery status | Tap the Answer/end button, when not on a call |

JABRA STEEL 12

| | Activate Siri/ Google Now/ Cortana (phone dependent) | Tap the Voice button, when not on a call |
|-----|---|---|
| Se. | Activate headset voice controls | Press and hold (1 sec) the Voice button, when not on a call. Say 'What can I say?' for a list of controls. |
| | Mute/unmute | Tap the Voice button, when on a call |

6.2 HEADSET VOICE CONTROLS

Headset voice controls are commands you can speak to control the headset.

| WHAT YOU CAN SAY | WHAT IT MEANS |
|------------------|-----------------------------------|
| Answer | Answer incoming call |
| Ignore | Reject incoming call |
| What can I say? | Hear a list of all voice controls |
| Pair new device | Connect to a new mobile device |
| Battery | Hear the headset battery level |
| Call back | Redial a missed call |
| Phone commands | Activate Siri/Google Now/Cortana |
| Redial | Redial the last number called |
| | |

RA STEEL 13

Voice controls are available in the following languages: English (US), Chinese (Mandarin), Japanese, German.

Language packs can be downloaded online. If the headset language is changed, please refer to that language's user manual for the correct voice controls.

6.3 HEADSET VOICE GUIDANCE

Headset voice guidance are voice announcements intended to guide you or give headset status updates (e.g. connection and battery status).

Voice guidance is available in the following languages: English (US), Chinese (Mandarin), Japanese, German.

Language packs can be downloaded online.

6.4 PHONE VOICE COMMANDS (SIRI, GOOGLE NOW, CORTANA)

Phone voice commands are spoken commands you can give to the headset to operate Siri, Google Now, or Cortana on your mobile phone. For more information on using Siri, Google Now, or Cortana, please refer to your phone's user manual.



Activate Siri/Google Now/Cortana (phone dependent)

Tap the **Voice** button, when not on a call

6.5 MULTIPLE CALL HANDLING

The headset can accept and handle multiple calls simultaneously.

| | FUNCTION | ACTION |
|---------------|--|---|
| | End current call and answer incoming call | Tap the Answer/end button |
| | Switch between held call and active call | Press and hold (2 secs) the Answer/ end button |
| Carlot Carlot | Put current call on hold and answer incoming call | Press and hold (2 secs) the Answer/ end button |
| | Reject incoming call | Double-tap the Answer/end button |

7. SOFTWARE

7.1 JABRA ASSIST

Jabra Assist is a smartphone app that enables GPS tracking of the headset, connection assistance, and headset battery status.

Android download - Google Play iOS download - App Store

8. SUPPORT

8.1 FAQ

View the comprehensive FAQ on Jabra.com/steel.

8.2 HOW TO CARE FOR YOUR HEADSET

- Always store the headset with the power off and safely protected.
- Avoid storage at extreme temperatures (above 70°C/158°F or below -10°C/14°F). This can shorten battery life and may affect headset operation.

9. TECHNICAL SPECIFICATIONS

| JABRA STEEL | SPECIFICATION |
|-------------------------------|--|
| Weight: | 10g |
| Dimensions: | L 71.5 mm x W 15.4 mm x H 25.5 mm |
| Microphones: | Dual microphone technology |
| Speaker: | 11 mm dynamic speaker |
| Operating range: | 30 m/98 ft (phone dependent) |
| Bluetooth version: | 4.1 |
| Paired devices: | Up to 8, connected to two at the same time (MultiUse™) |
| Supported Bluetooth profiles: | A2DP(v1.2), Hands Free Profile (v1.6), Headset profile(v1.2), Phone book access profile (v1.0) |
| Talk time: | Up to 6 hours |
| Standby time: | Up to 10 days |
| Operating temperature: | -10°C to 55°C (14°F to 131°F) |
| Storage temperature: | -10° C to 70°C (14°F to 158°F) |
| Pairing passkey or PIN: | 0000 |